

Oral Roberts University 2017 Post Graduate Survey

Statistics for Graduates from December 2016, May 2017, August 2017

Prepared By:
Office of Career Services
Learning Resource Center – 3rd Floor
Suite 314



Table of Contents

Executive Summary	. 5
College of Education Statistical Breakdown	.6
Graduate Employment	. 7
Elementary Education Major Graduates	9
Secondary Education Major Graduates	. 11





CAREER SERVICES

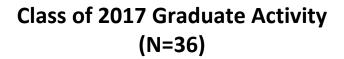
College of Education Statistics for Graduates from December 2016, May 2017, August 2017 2016-2017 Post Graduate Survey

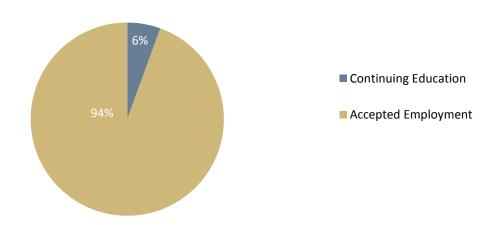
Prepared By: Office of Career Services Learning Resource Center – 3rd Floor Suite 31



College of Education (2016-2017) Executive Summary

The ORU Career Services data for graduating class of 2017 provides data for COE graduates who participated in the survey, The data collated for the COE is provided below. .





Of the 36 graduates reporting, 0% were still seeking employment, resulting in a 100% placement rate for the College of Education graduate and undergraduate students for 2016-2017. Of the 34 seeking employment, 100% were employed and 0% were still seeking employment six months after graduation.

Total Placement (N=36)

Total Placement 100%

Accepted or Seeking Employment (N=34)





College of Education - Statistical Breakdown, 2016-2017

All 36 graduates/completers

	Total	Percentage		Total	Percentage
Seeking Employment	34	94.4%	Gained employments	34	100%
Not Seeking Employment	0	0%	Still Seeking employment	0	0
Furthering Education	2	5.6%			
TOTAL NUMBER OF STUDENTS	36				

Undergraduate Level Students

	Total	Percentage		Total	Percentage
Seeking Employment	18	100%	Gained	18	100%
			employment		
Not Seeking Employment	0	0%	Still Seeking	0	0
			employment		
Furthering Education	0	0			
TOTAL NUMBER OF	18				
STUDENTS					

Graduate Level Students:

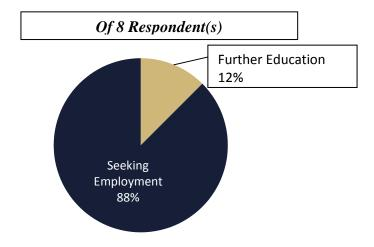
	Total	Percentage		Total	Percentage
Seeking Employment	16	88.9%	Gained employments	16	100%
Not Seeking Employment	0	0%	Still Seeking employment	0	0
Furthering Education	2	11.1%			
TOTAL NUMBER OF STUDENTS	18				

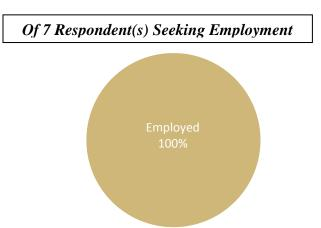


GRADUATE EMPLOYMENT

Educational Leadership

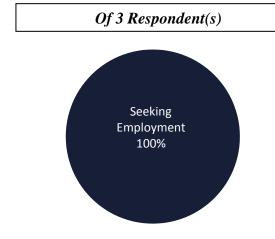
Thirteen Graduates, with 61.5% Reporting

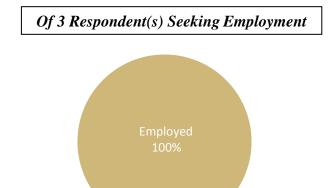




Curriculum and Instruction

Three Graduates, with 100% Reporting



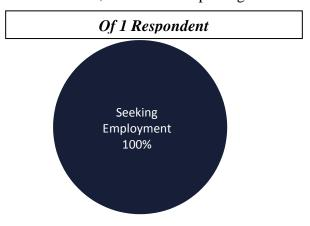


Hiring Employer(s): Oral Roberts University, Lafortune Tennis Center

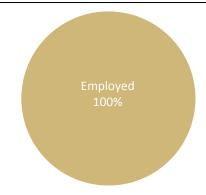


Master of Teaching with Public School Licensure

One Graduate, with 100% Reporting



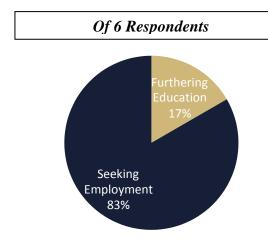
Of 1 Respondent seeking Employment



Hiring Employer(s): Bishop Public School

School Administration

Eight Graduates, with 75% Reporting



Of 5 Respondent(s) Seeking Employment



Hiring Employer(s): Glenville Brothers Construction, Oral Roberts University, Refuge and Stevens Point Academy, Tulsa Public Schools, Victory Christian Academy

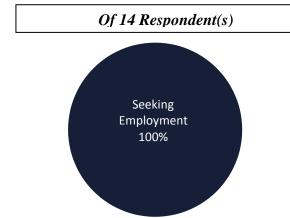
Graduate School(s): Oral Roberts University

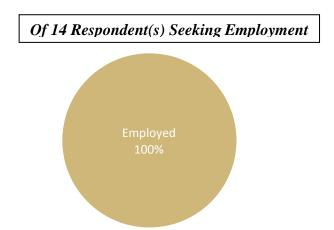


ELEMENTARY EDUCATION MAJOR GRADUATES

Elementary Education

Fourteen Graduates, with 100% Reporting



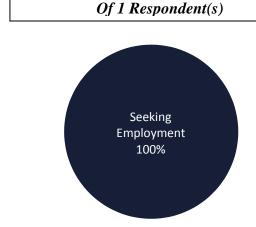


Hiring Employer(s): Bixby Public Schools, Boevers Elementary, Care Pregnancy Center, Jenks Public Schools, Lincoln Christian School, Ridgemont, Riverfield, Union Public Schools, Valley Christian Schools, Zhaoqing Foreign Language School

Graduate School(s): N/A

Special Education

One Graduates, with 100% Reporting



Hiring Employer(s): Union Public School

Graduate School(s): N/A







Early Childhood Education

Three Graduates, with 100% Reporting

Of 3 Respondent(s)

Of 3 Respondent(s) Seeking Employment





Hiring Employer(s): Leadership Development International

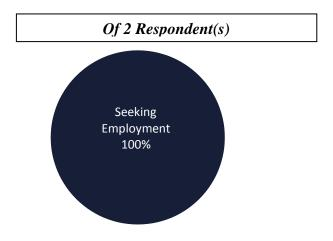
Graduate School(s): N/A

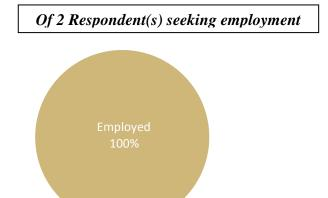


SECONDARY EDUCATION MAJORS GRADUATES

Communication Arts Education/K-12

Two Graduates, with 100% Reporting



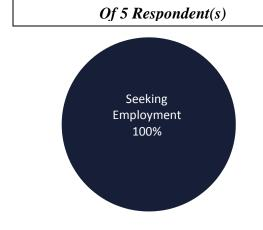


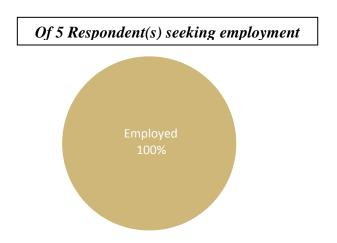
Hiring Employer(s): Langdon Publishing, Mountainview C.S.

Graduate School(s):N/A

English Education

Seven Graduates, with 71.4% Reporting





Hiring Employer(s): Jenks High School, Jenks Public School, King Sport Middle School, Skyline High School, Union Public School

Graduate School(s):N/A

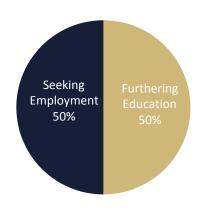


Modern Foreign Language Education/K-12

Two Graduates, with 100% Reporting

Of 2 Respondent(s)

Of 1 Respondent(s) seeking employment





Hiring Employer(s): Broken Arrow Freshman Academy

Graduate School(s): Oral Roberts University

Music Education/K-12

One Graduates, with 100% Reporting

Of 1 Respondent(s)



Hiring Employer(s): N/A

Graduate School(s): Unknown



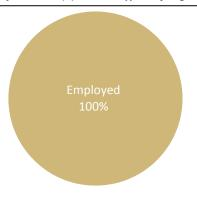
Math Education/Secondary Teaching

Two Graduates, with 100% Reporting

Of 2 Respondent(s)

Seeking Employment 100%

Of 2 Respondent(s) Seeking Employment



Hiring Employer(s): Jenks Public Schools, Glenpool Public Schools

Graduate School(s): N/A Average GPA: 3.7

Science Education with Biology Emphasis/Secondary Teaching

Two graduates, with 100% reporting

Of 2 Respondent(s)



Of 2 Respondent(s) Seeking Employment



Hiring Employer(s): Lighthouse Charter School, Union High School

Graduate



Social Studies Education/Secondary Teaching

Two graduates with 100% Reporting

Of 2 Respondent(s)

Seeking Employment 100%

Employed 100%

Hiring Employer(s): Jenks Public Schools, Oral Roberts University Graduate School(s):



